

SWIMMING POOL EQUIPMENT AND ACCESSORIES MANUFACTURER

Call Us Now

+91-9837036023

+0562-4062700

waterpoint2002@gmail.com

www.waterpointindia.com



ABOUT US

Water Point was set-up in a prime location of the national capital Region to bring to India Swimming Pools, Swimming Pool Equipment and Accessories of Australian brand Millenium. World-class equipment and accessories are made available to buyers from all facets of hospitality industry as well as interior designers who residential and commercial projects. We are a dealer of Swimming Pool Aluminium Vacuum Head, Pipe Less Swimming Pool Filter, Swimming Pool First Aid Kit, PEB Swimming Pool, Swimming Pool Drain Cover, and much more. As an ISO 9001-2015 certified company, we take a stand for providing our customers with equipment and accessories that are easy to install and performance oriented.

OUR SERVICES FEATURES



POOL CONSTRUCTION SERVICES

We are ready to bring your pool into reality using the latest pool construction techniques and materials.



POOL DESIGNING SERVICES

Our Company Is Leading In Rendering Swimming Pool Digging Service To The Customers.



POOL WATERPROOFING SERVICES

Our Company Offers Swimming Pool Waterproofing Service To The Customers Who Are Willing To Build A Swimming Pool At Their Place.



POOL REPAIR SERVICES

Don't let a leak or mechanical issue keep you from enjoying your pool. Our service technicians are here to help!




POOL EXCAVATION SERVICES

Has your pool seen better days? We can update and upgrade equipment, renovate liners, decks and more.



POOL BUILDERS

We Are A Renowned Swimming Pool Builder, And Provide This Service For All Types Of Swimming Pools, Whether Commercial Or Residential.





SERVICES POOL TYPES

ROOFTOP/ INFINITY TYPE POOL



During each and every step of the project, our dedicated team members responsible for your project pay extra attention in implementing the design of swimming pool with a calculative measuring of the ground and proper levelling is done so that you are able to enjoy the swimming pool for years to come. Each of the pool constructed from our end is designed and constructed through following the standard code of principle and regulations that impart complete makeover to your property. We offer you with a top notch quality of structure at the most affordable rates.

OVERFLOW TYPE POOL

Overflow pool has at least one edge over or more through which water overflows & creating a dramatic visual effect. Overflow type pools are construct with over flow drain channel on the sides of the pool with top edge and water over flows to the drain this water travel to a balancing tank and then pool pump take the water from balancing tank and feed to the pool this complete the cycle of filtration process.





HYDRO THERAPY / COUNTER CURRENT TYPE POOL



These pools are purposely built indoor to maintain the temperature of water.

Hydrotherapy is a therapeutic whole-body treatment that involves moving and exercising in warm water; essentially physiotherapy in a pool. Hydrotherapy pools are usually different from ordinary pools. Temperature & pressure of water is controlled and changed according to requirements. Suggestible temperature of pool should be 28 degree to 35 degree Celsius.

COMPETITION TYPE POOL

Competition Type Pool - With the exclusive, flexible Water Point Pools design/build system, our work easily meets the exacting needs of the world's top aquatic competition venues. Our competition pools and performance pools deliver gold-medal standards for swimming, water polo, artistic swimming, diving and high diving.



JACUZZI TYPE POOL

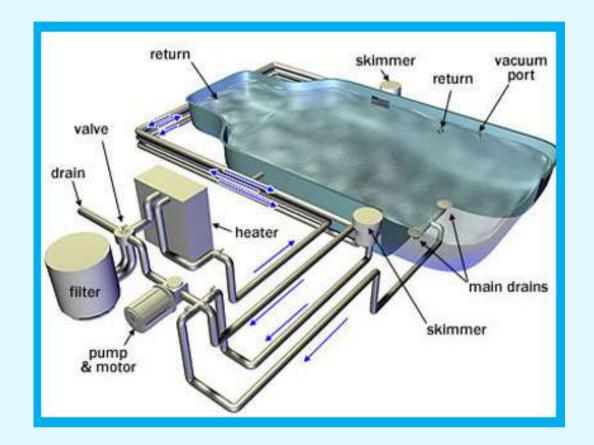


Jacuzzi is generally constructed from a permanent hard material and is designed to suit your specific tastes. These Jacuzzi spas are actually a type of custom spa that is set into the ground, with the top of the spa located at or near ground level.



SWIMMING POOL CONSTRUCTION SERVICES

SWIMMING POOL DESIGNING SERVICE



We are a renowned Swimming Pool Builder, and provide this service for all types of swimming pools, whether commercial or residential. Assured timely completion of work with high level of excellence is offered to the customers. Optimum quality material is used for the construction purpose which makes the pool look more impressive and attractive.

SWIMMING POOL EXCAVATION SERVICE

Our company offers construction service of Swimming Pool Concrete to the customers wishing to build a swimming pool at their place. The service is offered by our expert and skilled workers who ensure excellence in their work. The construction service is rendered within the stipulated time and as per the specifications.





SWIMMING POOL CONSTRUCTION SERVICE



Owing to the tremendous expertise in the functional domain, our company Halbert Swimming Pool engrossed in providing Swimming Pool Construction Service to the clients across the city of Delhi. Offered construction services are rendered under the supervision of our deft architects who construction swimming pool with creativity and utmost perfection. Our professionals swimming pool contractor utilizes high quality raw materials and other materials to construct the pool with the aid of innovative technology as per defined market norms. Moreover, these Swimming Pool Construction Service are rendered by us at marginal prices to our respectable clients.

SWIMMING POOL WATERPROOFING SERVICE

Our company offers Swimming Pool Excavation Service to the customers who are willing to build a swimming pool at their place. The service is highly reliable and is rendered by skilled workers who ensure perfection in their job. The Swimming Pool Excavation Service is provided for all kind of swimming pools such as roof top, hot tub and spa, competition, public and private pools. Also, we hold expertise to excavate all types of large and small pools. The task is completed within the stipulated time frame and as per the required specifications by ensuring high level of excellence in the service.





SWIMMING POOL TILES INSTALLATION



We are a prominent Swimming Pool Water proofing and take complete responsibility to Water proof your swimming pool as per the required specifications. Clients are assured timely and efficient completion of the Water proof. Also, being a leading Swimming Pool Water proof, we provide Water proof service for all kinds of pools whether small or large, commercial or residential. Using latest Water proofing methods and using optimum quality material, the service is rendered by skilled workers who ensure perfection in their work.

SWIMMING POOL REPAIR SERVICE

Our company is leading in rendering
Swimming Pool Digging Service to the
customers. The service is ideal for all types of
swimming pools, small or large, commercial
or residential. The digging service is rendered
by hardworking workers under the
supervision of experts by using latest
machines such as cranes to ensure
perfection in work. Our Swimming Pool
Digging Service is offered as per the required
specifications. Also, we assure timely
completion of the work with with no
compromise on the excellence.





FOUNTAIN CONSTRUCTION SERVICES

OUTDOOR FOUNTAINS



GEYSER JET FOUNTAINS

We have manufacturer Exclusive range of Geyser Jet Fountains to decorate your Hotel, Resorts & Banquets, Bungalow and Garden etc.



DANDELION FOUNTAINS

We have manufacturer Exclusive range of Dandelion Fountains to decorate your Hotel, Resorts & Banquets, Bungalow and Garden etc.



BELL JET FOUNTAINS

We have manufacturer Exclusive range of Bell Jet Fountains to decorate your Hotel, Resorts & Banquets, Bungalow and Garden etc.



FLOWER JET FOUNTAINS

We have manufacturer Exclusive range of Flower Jet Fountains to decorate your Hotel, Resorts & Banquets, Bungalow and Garden etc.



MUSICAL FOUNTAINS



MUSICAL FOUNTAINS MO5

We are the leading manufacturer and exporter of a wide range of Musical Fountain to our respected clients. These are appreciated for its



MUSICAL FOUNTAINS MO9

We are the leading manufacturer and exporter of a wide range of Musical Fountain to our respected clients. These are appreciated for its



MUSICAL FOUNTAINS MO8

We are the leading manufacturer and exporter of a wide range of Musical Fountain to our respected clients. These are appreciated for its



MUSICAL FOUNTAINS MO11

We are the leading manufacturer and exporter of a wide range of Musical Fountain to our respected clients. These are appreciated for its




PROGRAMMABLE FOUNTAINS



PROGRAMMABLE FOUNTAINS PR1

We are the leading manufacturer and exporter of a wide range of Programmable Fountains PR1 to our respected clients. These are appreciated for its



PROGRAMMABLE FOUNTAINS PR9

We We are the leading manufacturer and exporter of a wide range of Programmable Fountains PR9 to our respected clients. These are appreciated for its



PROGRAMMABLE FOUNTAINS PR4

We are the leading manufacturer and exporter of a wide range of Programmable Fountains PR4 to our respected clients.

These are appreciated for its



PROGRAMMABLE FOUNTAINS
PR10

We are the leading manufacturer and exporter of a wide range of Programmable Fountains PR10 to our respected clients.

These are appreciated for its



FLOATING FOUNTAINS



FLOATING FOUNTAINS

We are the leading manufacturer and exporter of a wide range of Floating Fountains to our respected clients. These are appreciated for its



FLOATING FOUNTAINS

We are the leading manufacturer and exporter of a wide range of Floating Fountains to our respected clients. These are appreciated for its



FLOATING FOUNTAINS

We are the leading manufacturer and exporter of a wide range of Floating Fountains to our respected clients. These are appreciated for its



FLOATING FOUNTAINS

We are the leading manufacturer and exporter of a wide range of Floating Fountains to our respected clients. These are appreciated for its



WATER CURTAIN























POOL FILTERS

POOL TOP MOUNT SAND FILTER



FEATURES:

The fiberglass winding design enables the filter to be durable, deforming-proof and corrosion resistant A uniques and advanced design ensures fast draining and stabilizes water flow.

The 6-poisition multi-port valve with a user friendly handle easily provides you a maximum flow at low pressure drop.

The Sand filter comes with a precise pressure gauge. It is easy to install and to maintain.

The Outlet turbidity is less than 2FTU.

Working pressure is 2.5 Kg cm²/36 psi.

UV resistance surface allows the filter to work under direct sunlight.

Maximum operating temperature is 50°C.

POOL SIDE MOUNT SAND FILTER



The fiberglass winding design enables the filter to be durable, deforming-proof and corrosion resistant.

A unique and advanced design ensures fast draining and stabilizes water flow

The 6-poisition multi-port valve with a user friendly handle easily provides you a maximum flow at low pressure drop.

The Sand filter comes with a precise pressure gauge. It is easy to install and to maintain.

The Outlet turbidity is less than 2FTU.

Working pressure is 2.5 Kg cm²/36 psi.

UV resistance surface allows the filter to work under direct sunlight.

Maximum operating temperature is 50°C.

Smooth & High brightness apperance easy to clean.



HIGH QUALITY FILTER MEDIA



The single media filtration by use of filter sand is widely spread as a general filtering method. However in these days the treated water quality standards are tightened in addition to the deterioration problem of raw water quality arisen from the growth of algae and cryptosporidium, the part of filtration, which is a key point of water purification become more important and performace is required. Pre-filtration to protect membrane process from fouling. Filtration of cooling water to prevent heat exhanger fouling. Pressure 2 lters uses granular media to remove contaminants from water.

POOL CARTRIDGE FILTERS



FEATURES:

Single locking knob securely fastens head to filter tank, eliminatin bolts.

Attractive, durable filter head can be rotated to comveniently poisition pressure gauge and manual air relief.

Injection-moulded filter tank for dependable, corrosion-free performance.

Elevated, filtered water collector and debris sump prevents accidental by-pass of heavy debris to pool or spa when cartrige is removed for cleaning.

Working pressure is 2.5 kgf/cm square/36 psi.

Outer cover made of reinforced plastic & cartridge element is made of working polyester material.

Suitable for inground pools, Public Pools, Water Amusements Parks, See Water and Fresh water breed aquatics.

Cartridge element can be reused after cleaning.



SUPERIOR POOL PIPELESS FILTER



The enclosure of wall-mounted filter is made of high quality Acrylic, so the filter installation without room, simple installation, convenient operation, excellent performance thereby reducing the construction cost. The filter is made according to Conutries codes and standards.

TECHNICAL CHARACTERISTICS

Dimensions1110 X 67 X 780mmFlow Rate10m3/h 15m3/hVoltage220v / 50hz or 60hzPrecision Of Filtration Bag5uOperating noise50DbMaterialAcrylicInstallationWall Mounting

EQUIPMENT SYSTEM

1pc

Filtration Pump	1X1HP	1X1 5HP	Filtration System	1pc
Filtration basket with bag	1pc		Disinfection System	1pc
Chlorine feeder	1pc		Time Control System	1pc
Light (Warm White)	1XLED	12W/12V	circle System	1pc
Time Controller	1pc		Lighting System	1pc
Swim jet	2pcs			
Handle Rail(S.S)	2pcs			

MULTIPORT VALVE

Ozone (optional)



FEATURES:

(options)

Able to Operate under Prolong sun light.
Six way features available.
Easy to install.
Easy to Maintain.
Smooth and high brightness.
Pressure gauge from 0-30 PSI to 0-60 PSI.
Handle for easy Operation.



COMBO FILTER PUMP



Designed For easy set up domestic pool,PSF series filtration combo offers the right solution for home user who is looking for user friendly and excellent filtration performance. FSF Series filtration Combo include top mount fiberglass filter tank-6 way muliport value swimming pool pumps atteched with base.

HIGHLIGHT FEATURES:

Max Operating Pressue 36psl/2.5 bar Max temperature of 43°C (109 f) Universal Standard of union connection provided suggested size of media:0.5-1.2mm

CARTRIDGE ELEMENT



VERTICAL DEEP BED SAND FILTER





POOL PUMPS

SWIMMING POOL PUMP



Pole induction motor Single-phase : 220-240/50Hz Single-phase with thermal protector

- Capacitor inset
- Insulation class F
- Protection IPX5
- Continuous duty

FEATURES

Wet ends made of high reinforced engineering thermal plastic with compact structure and corrosive-resistance. 1.5 inch Inlet and Outlet

High efficient structure design for diffusor and impeller to get higher performance

No contact between motor shaft and liquid.

. Motor / Pump shaft has no contact with the water Continious Operations

COMMERCIAL SERIES PUMP



MATERIALS

- Self priming pump
- Injected thermo plastic pump casing
- Filter basket in white color injected plastic material
- Prefilter lid in transparent polycarbonate
- Stainless steel studs
- Impeller and seal mounting in PPO
- Motor shaft in stainless steel AISI 420
- Mechanical seal in graphite and SIC
- Motor housing in aluminium L2521

MOTORS

- 1. Asynchronous, two poles
- 2.IP 55 protection
- 3. Class F insulation
- 4. Continous operation
- 5. Single phase version built in thermal protection



SWIMMING POOL PUMPS



MOTOR

- 1. Asynchronous, two poles
- 2. IP 55 protection
- 3. class F Insulation
- 4. Continuous operation
- 5. Single phase version built in thermal protection

MATERIALS

- Self priming pump
- Injected thermo plastic pump casing
- filter basket in white color injected plastic material
- prefilter lid in transparent polycarbonate
- Stainless steel studs
- Impeller shaft i stainless AISI 420
- Mechanical seal in graphite and SIC
- Motor housing in aluminum L 2521

COUNTER FLOW PUMP



Output:- 4KW / 5.5HP 220 / 380V / 50HZ

Q.MAX:- 1167 l/min **H.MAX:-** 14.5m

R.P.M:- 2850 r/min IP55 **Size:-** 75mm X 75mm

Modal: HWCC04003-02

Singal Stage Certifugal Pumps With Complete Drainage Device.

Inbuilt counterflow System:

This jet Stream is for easy installation. It is possible to regulate The jet Strength and air suction. On the Nozzle of 40mm In diameter, Which is directionally adjustable. The Nozzle, Suction And Phneumatic Switch are Positional In The Front Cover Panel of The equipment. Complete Flow System Include:-

Counter Flow Nozzle 40mm Front Cover Pannelk Attreactive Design Pool wall lead through pump Electro pneumatic Switch safety Element PVC Fitting

MOTOR:

Asynchronous, Two Poles, IP 55 Protection Class F Insultion

MATERIAL:

Suction and Discharge Mountings In Polyproplier Motor Shaft Stainless Steel 304



HQ 150, HQ 200, HQ 300



APPLICATIONS:

Jet pump for bath tubs, spa pools, swimming pools, massage stations and cleaning sysytems.

FEATURES:

- Motor / Pump shaft has no contact with the water.
- Total electrical separation.
- 2.2L pre filter.
- 2" Inlet & outlet.

OPERATIVE CONDITIONS: MOTOR:

- Liquid temperature from +5°C ~ +60°C
- Ambient temperature up to 50°C
- Max. working pressure: 3 bar

- 2-pole induction motor single-phase : 220-240/50HZ single-phase with thermal protector T.I.
- Capacitor Inset
- Insulation class F
- Protection IPX5

SPA PUMP



Hi Pressure SPA PUMP available with its different varient

- Stainless Steel Studs.
- Injected Thermo Plastic Pump Casing.
- Suction and Discharge in polypropylene.
- Impeller in PPO.
- Mechanical Seal in SIC & SIC.
- IP 55 Insulation.
- Moter Housing in aluminium L 2521.
- Continues Operation.
- Application for Spa, Jacuzzi, and Bath Tub.

WORKING CONDITIONS:

Medium temperature: 5-50Co

Environmental temperature: < 40 Co

Max. working pressure: 0.3 MPa

PRODUCT FOCUS:

Best working point, large flow, high efficiency. Electric pump over-currant componenets using high-strength engineering plastic, with high-quality wear-resistant mechanical seal; Three phase motor apply for gasket and tread to avoid impeller reversal and loose; The stator is applied by molding process with resistance. Moisture, heat security,90 frame equipped with specialized plastic mounting bracket pump apple for low noise standard motor. Single-phase with thermal protector from TI, USA; Motor is with high temperature bearings, long operating life with reliability and durability; Complete separartion of water and the axis, safe and reliable; Insulation class F, Protection IPX5. The pump obtained the certification of CE.



POOL LIGHTS

POOL LED LIGHT 10/12/18/20 WT



Model No: MA-061

Led Under Water Light (SS)
Diameter-150mm
Material-SS 304
IP-68, ABS Blue Ring Top, Surface Mount
High Quality Electrical Cable 1m
Volts/Walts: 12V/10W/20W
Led Color:Warm/Cool White/RGB/Blue

POOL LED LIGHT 10/12/18/20 WT



Model No:MA-061

Led Under Water Light (SS)
Diameter-150mm
Material-SS 304
IP-68, ABS Blue Ring Top, Surface Mount
High Quality Electrical Cable 1m
Volts/Walts: 12V/10W/20W
Led Color:Warm/Cool White/RGB/Blue



LED UNDER WATER LIGHT (SS)



Model No:MA-062

Led Under Water Light (SS)
Diameter-150mm
Led Type SMD
Material SS 304
IP-68

Volts/Walts: 12V/10W/20W

Led Color: Wall Mount Light (Concrete Pool

FOUNTAIN UNDER WATER LIGHT



MODEL NO:MA-064

Fountain Under Water Light Diameter-150mm,175mm Material-SS 304 IP-68

Volts/Walts: 12V/18W/27W

Led Color: Warm/Cool White/RGB



LED UNDER WATER LIGHT



MODEL NO:MA-065

Led Under Water Light Diameter-100mm Material-SS 304 IP-68, Surface Mount

Volts/Walts: 12V/10W/12Wt/18Wt/20Wt Led Color: Warm/Cool White/RGB/Blue

POOL LED LIGHT 100 WT



MODEL NO: MA-066

LED Under Water Light
Diameter-190mm
Thickness-32mm, Material-ABS
IP-68, 100% Water Proof
Electrical Cable 1 mtr
Volts/Watts: 12V/12,14,18,20W

POOL LED LIGHT 9/ WT



MODEL NO:MA-06/

Led Under Water Light
Diameter-100mm
Material-ABS IP-68, Surface Mount

Volts/Walts: 12V/9W/10W

Led Color: Warm/Cool/RGB/Blue



POOL LED LIGHT 10/12/18/20 WT



MODEL NO:MA-068

Led Under Water Light Diameter-167mm Thickness-22.5mm Material ABS, Led Type-SMD High Quality Electrical Cable 1m Volts/Walts: 12V/10W/12W/20W/24W Led Color: Warm, Cool, White and RGB

POOL LED LIGHT 9/10 WT



MODEL NO:MA-069

Fountain Led Under Water Light Diameter-100mm, Material-ABS Stand Type, Height With Stand-142mm Thickness-23mm, Niche Dia-80mm IP-68 Volts/Walts: 12V / 9W DC

Led Color: Warm/Cool White/RGB

FOUNTAIN LED UNDER WATER LIGHT



MODEL NO:MA-071

Fountain LED Under Water Light Round Dia-160mm Angle 30-45 deg. Material SS 304, IP-68 with stand Volts/Walts: 12V/27W

Light: Warm/Cool White/ Multi Color



FOUNTAIN LED LIGHT



MODEL NO:MA-075

Fountain Led Light
Material SS 304
Angle 30 deg
Round dia-75mm, IP-68
Volts/Walts: 12V/9W
Light:Warm/Cool White/ Multi Color

FOUNTAIN UNDER WATER LIGHT (STAND)



MODEL NO:MA-080

Fountain Under Water Light (Stand) Diameter-110mm Material-SS 304 IP-68

Volts/Walts: 12V/9W/18W Light:Warm/Cool White/ Multi Color

FOUNTAIN LED LIGHT 24/27/36 WT



MODEL NO:MA-071

Fountain LED Under Water Light Round Dia 160mm Angle 30-45 deg. Material SS 304, IP-68 Volts/Walts: 12V/36W Light:Warm/Cool White/ Multi Color



FOUNTAIN LED LIGHT 12/18 WT



MODEL NO:MA-078

Fountain Led Light (Nozzle Mount) Round dia 100mm Material SS 304 Angle 30 IP-68

Volts/Walts: 12V/18Wt

Light:Warm/Cool White/ Multi Color

LED UNDER WATER LIGHT



MODEL NO:MA-066

LED Under Water Light Diameter-190mm Thickness-32mm, Material-ABS IP-68, 100% Water Proof Electrical Cable 1 mtr Volts/Watts: 12V/12,14,18,20W

LED UNDER WATER LIGHT (SS)



MODEL NO:MA-062


Led Under Water Light (SS) Diameter-150mm Led Type SMD Material SS 304 IP-68

Volts/Walts: 12V/10W/20W

Led Color: Wall Mount Light (Concrete Pool



FOUNTAIN LED LIGHT 12/18 WT



MODEL NO:MA-078

Fountain Led Light (Nozzle Mount)
Round dia 100mm
Material SS 304
Angle 30
IP-68

Volts/Walts: 12V/18Wt

Light:Warm/Cool White/ Multi Color

LED UNDER WATER LIGHT (SS)



MODEL NO:MA-062

Led Under Water Light (SS)
Diameter-150mm
Led Type SMD
Material SS 304
IP-68

Volts/Walts: 12V/10W/20W

Led Color: Wall Mount Light (Concrete Pool

UNDER WATER LIGHT



under water light Diameter-190mm Thickness-32mm, Material-ABS IP-68, 100% Water Proof Electrical Cable 1 mtr

Volts/Watts: 12V/12,14,18,20W

MODEL NO:MA-066



SOLAR FLOATING POOL LIGHT (COLORFUL)



MODEL NO:MA-070

Solar Floating Pool Light (colorful)

Type - Floating without wire

Volts/Walts:

Led Color: Warm, Cool, Blue and RGB

FOUNTAIN UNDER WATER LIGHT



MODEL NO:MA-072

Fountain Under Water Light 100% Waterproof Round Dia 140/150mm Angle 30-45 deg, IP-68 Volts/Walts: 12V/36W

Light:Warm/Cool White/ Multi Color

FOUNTAIN LED LIGHT (NOZZLE MOUNT)



MODEL NO: MA-077


Fountain Led Light (Nozzle Mount)
Round Dia 150mm Angle 30-45 Material SS 304
IP-68

Volts/Walts: 12V/27W

Light:Warm/Cool White/ Multi Color



LED DRIVER FOR RGB UNDER WATER LIGHTS



MODEL NO:MA-083

Led Driver for RGB Under Water Lights Led Controller for RGB Multicolor Light Input Voltage-AC 220V Output Voltage-DC 12V Body-MS Powder Coated

AND THE PROPERTY OF THE PROPER

LED CONTROLLER



MODEL NO:MA-084

LED Controller Power Supply available in 2A, 5A, 10A, 12.5A, 15A, 20A Volts: 12V-DC

POOL LED LIGHT 10/12/18/20/24 WT













POOL CLEANING

STANDARD CURVED POLY BRISTLE WALL BRUSH - 18"



MODEL NO: MA-015

DESCRIPTION

Standard Curved Poly Bristle Wall Brush - 18"

1

Standard Packing

Weight (KG) 200gm Size 18"

ALGAE CLEANING BRUSH



MODEL NO: MA-016

DESCRIPTION

Algae Cleaning Brush

Standard Packing 1

Weight (KG) 125gm Size 18



CURVED ALGAE BRUSH



MODEL NO:MA-018

DESCRIPTION

Curved Algae Brush

Standard Packing 3

Weight (KG) 190gm Size 18"

STAINLESS STEEL ALGAE BRUSH WITH ALUMINIUM BACK 18"



MODEL NO: MA-020

DESCRIPTION

Stainless Steel Algae Brush with Aluminium back 18

11

Standard Packing 1

Weight (KG) 367gm Size 18"

DELUXE LINER VAC HEAD WEIGH



Standard Packing (Weight (KG)

Size 14"

MODEL NO:MA-023

DESCRIPTION

Deluxe Liner Vac Head

Weight (KG) 710gm



DELUXE LARGE VAC HEAD CAST IRON WEIGHT



MODEL NO:MA-024

DESCRIPTION

Deluxe Large VAC head cast iron weight

Standard Packing 1

Weight (KG) 710gm Size 14"

DELUXE LARGE VAC HEAD CAST IRON WEIGHT WITH SIDE BRUSH



MODEL NO:MA-025

DESCRIPTION

Deluxe Large VAC head cast iron weight with side brush

Standard Packing 1

Weight (KG) 720gm Size 14"

FLEXIBLE VACCUM HEAD FOR GROUND



MODEL NO: MA-029

DESCRIPTION

Flexible Vaccum Head For Ground

Standard Packing 1
Weight (KG) Size 18"



VACCUM BRUSH WITH SWIVEL



MODEL NO: MA-031

DESCRIPTION

Vaccum brush with swivel

Standard Packing 1
Weight (KG) Size 18"

DELUXE TRIANGULAR VACUUM HEAD



MODEL NO:MA-032

DESCRIPTION

Deluxe Triangular Vacuum Head

Standard Packing 1
Weight (KG) Size 14"

TRIANGULAR TRANSPARENT VACUUM HEAD



Designed by: Web Flow India

MODEL NO:MA-033

DESCRIPTION

Triangular transparent VAC head

Standard Packing 1
Weight (KG) 1.3kgs
Size 14"



FLEXIBLE VACCUM HEAD W/8 WHEEL



MODEL NO:MA-035

DESCRIPTION

Flexible Vaccum Head W/8 Wheel

Standard Packing Weight (KG)

14"

1.1kgs

Size

VACCUM HEAD W/AIR RELIEF VALVE



MODEL NO:MA-036

DESCRIPTION

Vaccum Head W/Air Relief Valve

Standard Packing 1 Weight (KG)

Size 14"

SS SUCTION HAED



MODEL NO:MA-035

DESCRIPTION

Suction Head

Size

Standard Packing

Material

Stainless Steel 2feet / 3feet

1



HEAVY DUTY PLASTIC LEAF SKIMMER WITH WEARING MESH



MODEL NO:HA-039

DESCRIPTION

Heavy Duty Plastic Leaf Skimmer With Wearing Mesh

Standard Packing Weight (KG)

Aluminium Frame

HEAVY DUTY DEEP RAKE



MODEL NO:MA-047

DESCRIPTION

Heavy Duty Deep Rake

Standard Packing 1 Weight (KG)

Color Golden Handle

HEAVY DUTY LEAF SKIMMER



Weight (KG)

Designed by: Web Flow India

MODEL NO:HA-049

DESCRIPTION

Heavy Duty Leaf Skimmer

Standard Packing 1 Type Flate



HIGH QUALITY HOSE PIPE



MODEL NO:HA-051


DESCRIPTION

High Quality Hose Pipe

Standard Packing 1

Weight (KG) 3.200 kg Quality EVA

TELESCOPIC CLEANING POLE



MODEL NO: HA-054

DESCRIPTION

2.4m Ribbed Pole/Telescopic Pole-1.1mm Thickness/Blue/Silver

Standard Packing 1

Weight (KG)

Size(m) (2 X 1.2)

SUPERME ROBOTIC POOL CLEANER



Designed by: Web Flow India

Automatic Swimming Pool Accessories Cleaning Robot Vacuum Cleaner Cleaning:

Cleans, vacuums and stores wastes and dirts thanks to its great filter bag Cleaning:

Cleans, vacuums and stores wastes and dirts thanks to its great fillter bag

Easy to clean

Optimized cleaning time for floor / wall / water line

REMOTE CONTROL:

Can be started or stopped remotely

Anti-jamming side domes:

Side domes allow the cleaning of hard to reach corners
Prevent the robot from getting stuck in certain angles and any
contact

between the body and the liner



DELUXE LARGE VAC HEAD CAST IRON



MODEL NO:MA-047

DESCRIPTION

Deluxe large vac head cast iron

1

Standard Packing

Weight (KG) 710gm

Size 14"

FLEXIBLE VACCUM HEAD



MODEL NO:HA-032

DESCRIPTION

Flexible vaccum head with side brush for in ground pool

Standard Packing 1

Weight (KG) 1.1kgs

Size 14

SUCTION SWEEPER MACHINE COMPLETE UNIT



Designed by: Web Flow India

We offer our clients with a qualitative range of Swimming Pool Suction Sweeper Set. Being in accordance with the required industry standards, these machines are widely used in various swimming pools. These are also stringently checked on various parameters to ensure its durability and longer functional life. Moreover, these are acclaimed by our clients for features such as:

- 1. Motor Pump 1HP|1.5HP|2HP|3HP
- 2. Electrical Wire 20 Mtr.
- 3.On/Off Starter
- 4.SS Trolley
- 5. Easy for Operation
- 6. Prefilter Basket



































FOUNTAIN NOZZLES









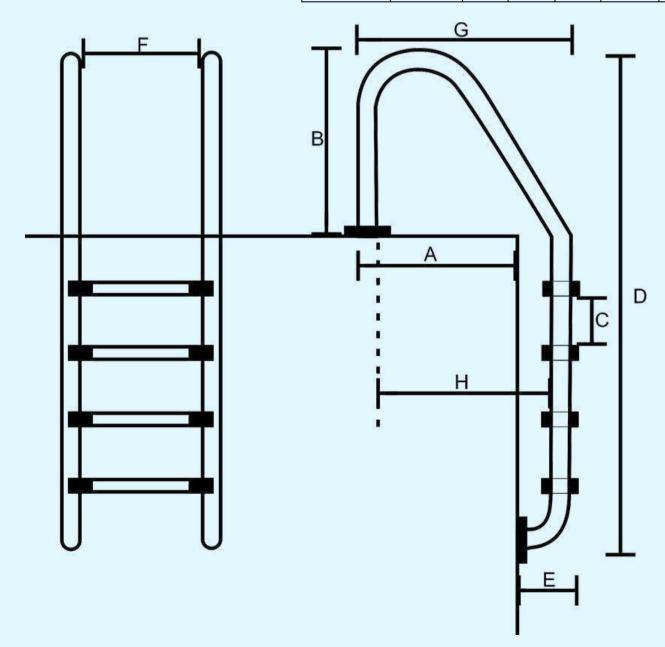
LADDERS

MLT SERIES LADDER



MLT Series Ladder Water Pool Ladders are made with high quality grade SS 304, stainless steel 38/42mm tube for relibility and durability complete with anchoring fixtures.

CODE	Trade s	А	В	С	D	Е	F	G	Н
MLT-	2	51	70	25	145	23	46	76	68
215		0	0	0	0	0	0	0	5
MLT-	3	51	70	25	170	23	46	76	68
315		0	0	0	0	0	0	0	5
MLT-	3	51	70	25	195	23	46	76	68
415		0	0	0	0	0	0	0	5
MLT-	4	51	70	25	220	23	46	76	68
515		0	0	0	0	0	0	0	5



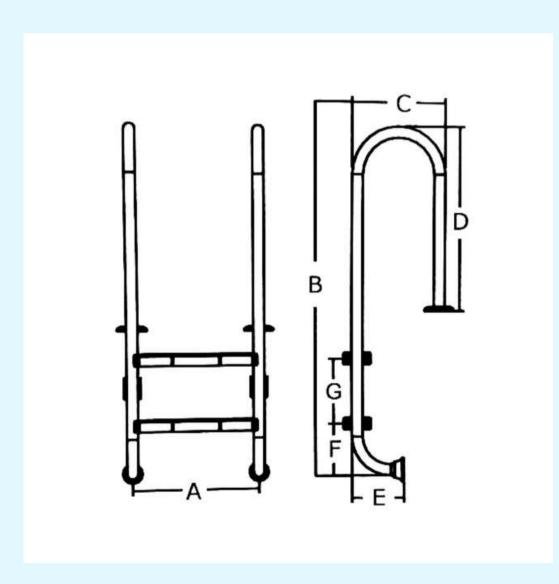


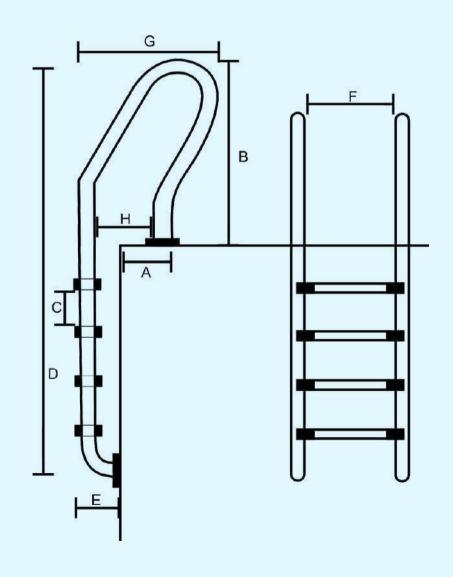
MU SERIES LADDER



MU Series Ladder Water Pool Ladders are made with high quality grade SS 304, stainless steel 38/42mm tube for relibility and durability complete with anchoring fixtures.

CO DE	Tra des	А	В	С	D	Е	F	G	Н
MU - 215	2	180	710	250	145 0	230	46 0	565	340
MU - 315	3	180	710	250	170 0	230	46 0	565	340
MU - 415	4	180	710	250	195 0	230	46 0	565	340
MU - 515	4	180	710	250	220 0	230	46 0	565	340







ABS POOL LADDER STEPS



POOL SS LADDER STEPS





SOLAR SHOWER

STAINLESS STEAL SHOWER



MST2020L 2-section Solar

Shower

MST20F20L 2-section Solar Shower

with foot wash tap

Item No	Capacity	Height (mm)	Tube Dia (mm)	Function	Material		G.W.	QTY(SETS)	
					Tube	Base	KGS	20'GP	40'HQ
MST20	20L	2200	Ф160	Shower	PVC	ALU	7.5	500	1000
MST20F	20L	2200	Ф160	Shower Footwas h	PVC	ALU	7.5	500	1000



STAINLESS STEAL SHOWER



MSC38F 38L Painting Solar Shower with foot

wash tap

MSC40F 40L Painting Solar Shower with foot

wash tap

MSC38F/2 38L Painting Solar Shower with foot

wash tap in 2-sections

MSC40F/2 40L Painting Solar Shower with foot

wash tap in 2 sections

Item No	Capacity	Height (mm)	Tube Dia (mm)	Function	Material		G.W.	QTY(SETS)	
					Tube	Base	KGS	20'GP	40'HQ
MSC38F	38L	2200	Ф160	Shower Footwas h	PVC	ALU	11	250	560
MSC40F	40L	2200	Ф160	Shower Footwas h	PVC	ALU	11.5	240	550
MSC38F/ 2	38L	2200	Ф160	Shower Footwas h	PVC	ALU	11.5	250	560
MSC40F	40L	2200	Ф160	Shower Footwas h	PVC	ALU	11.5	240	550



SOLAR HEATER GROUND POOL



STRAIGHT SOLAR SHAWER





JACUZZI













POOL-HEATING-SYSTEM

SPA HEATER



The Water Point Spa Heaters are intended for use small pools, jacuzzi and spa system. It will maintened the water at any relaxing and an enjoyable temperature.

FEATURES:

- Digital Control Panel.
- Powder Coated/ Stainless Steel Cabinet.
- Ip36 Water Proofing.
- User Friendly.
- Easy Installation
- Easy Servicing.
- Suitable for small pools jacuzzi and spas.
- Shut down automatically.
- Can be set at desired temperature.
- Available in 9kw, 12kw, 15kw, 18kw, 20kw, 24kw, 30kw 35kw, 40kw, 45kw, 50kw, 55kw, 60kw.

DOMESTIC HEAT PUMP



Patented high-performance titanium exchanger has more stable performance and greatly resist erosion of chlorine ion water, solid and durable.

Exterior is anti-UV plastic ABS corrosion resistant casing material with injection model or normal plastic model.

By using high-heat exchanger technology, 65-80% of running cost can be saved compared with other heating machines. It consumes 1kw to produce about 5.5kw heating capacity, possessing high COP.

Heating and cooling with reversible defrosting.

Remote and intelligent controller design with Celsius of fahrenheit temperature display for options.

LCD or colorful LED controller for options Super power failure memory.

Flow switch built-in to avoid the low level water or devoid of water.

Advanced technology to mute noise from compressors and fans.



COMMERCIAL HEAT PUMP



Heating and cooling with reversible defrosting.

Atented high-performance titanium exchanger has more stable performance and greatly resist erosion of chlorine ion water, solid and durable.

Exterior is anti-UV plastic ABS corrosion resistant casing material with injection model or normal plastic model.

By using high-heat exchanger technology, 65-80% of running cost can be saved compared with other heating machines. It consumes 1kw to produce about 5.5kw heating capacity, possessing high COP.

Remote and intelligent controller design with Celsius of fahrenheit temperature display for options.

LCD or colorful LED controller for options

Super power failure memory

Flow switch built-in to avoid the low level water or devoid of water.

Advanced technology to mute noise from compressors and fans.

OZONE GENERATOR





ELECTRO HEATER



FEATURES:

- Fully equipped
- Easy Installation
- Robust, durable construction
- Analogue control with 1C Differential
- Incoloy 825 or Titanium heating elements
- 316 Stainless Steel or Titanium flow tube
- Ultra-reliable flow switch allows safe operation as low as 1,000 ltr/h
- May be floor or wall mounted using swivel foot
- Control thermostat and safety thermal cut out (manual reset)
- 3 years conditional warranty

CONSTRUCTION

The ELECRO EVOLUTION pool heater is manufactured from top quality components and materials at the Elecro works in Hertfordshire, England.

Construction consists of a flow tube which is fitted with Inlet and Outlet ouldings manufactured from specially formulated polymer alloy material. Universal ABS unions are provided to allow solvent weld connection to the inlet and outlet pipe work. The outlet moulding accommodates a reversible flow switch with a gold tipped reed, and Titanium pin.

The heater is supported on two swivel feet; these can swivel to permit either wall or floor mounting. The heater control components are positioned on the front face of the casing. The water inlet and outlet fittings can facilitate connection to either metric or imperial standard pipe. The inlet moulding has been designed to ensure full immersion of the elements, greatly reducing the risks of air locking.

OPERATION

The desired pool temperature can be easily set on the ELECRO EVOLUTION heater using the panel-mounted thermostat dial. The single or three-phase power is supplied through a top quality Schneider contactor. Safety and equipment protection is provided by the highly reliable flow switch. Over-temperature protection is provided by the thermal cut out (manual reset).



POOL SIDE FURNITURE



























LIFE SAVING EQUIPMENTS
































SAUNA & STEAM

SAUNA HEATER



FEATURES AND ADVANTAGES:-

- Stainless steel outer casing of the heater.
- Operating Switches are placed on the upper part on the side of the heater.
- Sauna heater is suitable for dry or wet saunas.
- Heavy duty electrical elements and long durability.
- Easy to install
- Fast warm up due to vented body design.

BENEFITS:-

- Relieves congestion.
- Relaxes from overworked muscles.
- Deeply clean and moisturizes the skin.
- Detox your body.
- It makes you feel mentally/physically relaxed

SAUNA GENERATOR



STEAM GENERATOR STANDARD FEATURES & ADVANTAGE:-

- Stainless steel reservior.
- Heavy duty heating element.
- Electronic water-level control system.
- Safety valve for extra precaution
- Built-in low voltage protector.
- Available in 4Kw, 6Kw, 7.5Kw, 8Kw, 9Kw, 10Kw, 12Kw, 13.5Kw, 15Kw, 16.5Kw, 18Kw., 19.5Kw, 21Kw & 21.5Kw, 22Kw.

SAUNA ROOM & ACCESSORIES



Designed by: Web Flow India

SAUNA ROOM & ACCESSORIES

A sauna is a small size of room can be heated at very high temperature, with well control humidity. The water point benefit and therapeutic value saunas provide have been known for countries. water point offers arange of saunas to help relax and improve overall health as well as promote well being. Saunas are also used for recreational purpose. Standard residential sauna sizes are- 5'x7' & 6'x7'. Top bench should be 7' long.















SPA BATH FITTINGS

STANDARD JET (SMOOTH FACE)



MODEL NO: MA-107

Standard Jet (Smooth Face)

Color: White Material: ABS

JACUZZI JET / SPA JET



MODEL NO: MA-108

JacuzziJet / Spa Jet

Color: White Material: ABS

Size: 50mm x 50mm

JACUZZI JET / SPA JET (SS FACE)



Designed by: Web Flow India

MODEL NO:MA-109

Jacuzzi Jet / Spa Jet (SS Face)

Color: White Material: ABS

Size: 50mm x 50mm



PNEUMATIC SWITCH



MODEL NO: MA-110

Pneumatic Switch

Color: Black / White

Material: ABS

HEAVY DUTY VORTEX AIR BLOWER



MODEL NO:MA-111

Heavy Duty Vortex Air Blower

1HP/XB750, 1.5HP/XB1100 2HP/XB1500,3HP/XB2200

Material: Aluminium

MULTI HOLE AIR BUBBLE JET



Color: White

MODEL NO: MA-112

Multi Hole Air Bubble Jet

Material: ABS

Size: 20mm



PNEUMATIC SWITCH



MODEL NO: MA-110

Pneumatic Switch

Color: Black/White

Material: ABS

NINE HOLE JET



MODEL NO:MA-113

Nine Hole Jet

Color: White Material: ABS Size: 27mm

SS AIR CONTROLLER



MODEL NO:MA-114

SS Air Controller

Color: White Material: ABS

Size: -



PUSH / AIR BUTTON



MODEL NO: MA-116

Push / Air Button

Color: White / Chrome

Material: ABS Size: 35mm

GUTTER DRAIN



MODEL NO:MA-117

Gutter Drain

Color: White Material: ABS Size: 1.5"/2"

STANDARD AIR CONTROLLER



MODEL NO:MA-118

Standard Air Controller

Color: White

Material: ABS Size: 1.5"



COUNTER CURRENT SYSTEM

COUNTER FLOW SYSTEM PUMP



Single-stage centrifungal pumps with complete drainage device.

Inbuilt counterflow system.

This jet streams is ready for easy installation. It is possible to regulate tl jet strength adjustable. The nozzle, suction and pneumatic switch are positioned in the front cover panel of the euipment complete

counter-flow system includes. Counterflow nozzle 40mm(regulation water-air)

Front cover panel-attractive design wall lead-through

Pump

Electroneumtic switch with safety element PVC fitting

MOTOR:

- Asynchronous two poles.
- IP 55 protection.
- Class F insulation.
- Continuous operation.

MATARIALS:

- Suction and discharge mounting in polypropilen.
- Motor shaft instainless steel AISI-304
- impeller in PPO.
- Mechanical Seal ingraphite and steatite.
- Motor housing aluminum L-2521



SWIM JET 3000



- Jet Swim house made of stainless steel, front and handle made of polished acid-proof stainless steel AISI 304. For mounting in concrete, wood or building block walls.
- Lpump power: 3KW
- Control box inluding contractor and overhead protection
- Air mixture control
- Air mixture hose
- Hose connectors
- Hose clamps
- Hose for suction and pressure
- Valves

COUNTER FLOW SYSTEM PUMP





GRATINGS


























SWIMMING POOL FITTINGS

EYE BALL DIFFUSER NOZZLE



MODEL NO:MA-001

Eye Ball Diffuser Nozzle

Color: White Flow Rate: 9M³/hr

Floor inlets Made in White ABS, These are UV resisted and are appreciated for longer service life. Connection 50mm / 63mm

SINGLE HOLE JE



MODEL NO: MA-003

Single Hole Je

Color: White Flow Rate: 12M³/hr

Adjustable Floor inlets Made in White ABS, with mulitple flow UV protected appreciated for long life. Connection 50mm / 63mm



WALL RETURN/ FLOOR INTEL GRILL TYPE



MODEL NO:MA-004

Wall Return/ Floor Intel Grill Type

Color: White Flow Rate: 4.5M³/hr

Wall Return/ Floor Intel Grill Type inlets Made in White ABS, with multiple flow UV protected appreciated for long life. Connection 50mm / 63mm suitable for 10 & 6 Kg pressure

WALL RETURN/FLOOR INLET FLOWER TYPE



MODEL NO:MA-004

Wall Return/Floor Inlet Flower Type

Color: White Flow Rate: 4.5M³/hr

Wall Return/Floor Inlet Flower Type inlets Made in White ABS, with multiple flow UV protected appreciated for long life. Connection 50mm / 63mm suitable for 10 & 6 Kg pressure



VACCUM POINT / SUCTION INLET



MODEL NO:MA-007

Vaccum point / suction Inlet

Color: White Flow Rate: 4.5M³/hr

Suction inlets Made in White ABS, These are UV resisted and are appreciated for longer service life. Connection 63mm

CIRCULAR MAIN DRAIN



MODEL NO: MA-008

Circular Main Drain

Color: White Flow Rate: 9M³/hr

Size: 63mm Threaded Material ABS



SQUARE MAIN DRAIN



MODEL NO: MA-010

Square Main Drain

Color: White

Size: 50mm/63mm thread

Wide Mouth Skimmer for Concrete Pool Material - ABS

MINI SKIMMER



MODEL NO:MA-011

Mini Skimmer

Color: White Flow Rate: 9M³/hr

Mini Skimmer for Concrete/Vinyl Pool Material ABS Connection 1-1/2" Threaded

STANDARD SKIMMER



MODEL NO: MA-013

Standard Skimmer


Color: Chrome Finish

Flow Rate: 850 L/min

Size: 300mm X 300mm 450mm X 450mm Material Stainless Steel



ABS SQUARE MAIN DRAIN



MODEL NO:HA-014

Abs Square Main Drain

Color: White Flow Rate: 63mm

Circular ABS Main Drain for Concrete Pool w/170mm in Diameter & 2" int.tr

WIDE MOUTH



MODEL NO:MA-012

Wide Mouth


Color: White

Flow Rate: 850L / Min

Squire Main Drian 300mm X 300mm Material-ABS




TILES





































WATER FEATURES

CASCADE FALL



MODEL NO:HA-299

Cascade Fall

Material: SS-316/304 Opening Width/Height (mm)

W: 300/450/600/900

CASCADE FALL



Model No: HA-298

Cascade Fall

Material: SS-316/304

Opening Width (mm)

W: 300/450/600/900

CASCADE FALL



Designed by: Web Flow India

MODEL NO:HA-300

Cascade Fall

Material: SS-316/304

Opening Width (mm)

W: 300/450/600/900



RECTANGULAR WATER CURTAIN



MODEL NO:HA-305

Rectangular Water Curtain

(Rain Effect)

Material: SS-316/304 Opening Width/Height (mm)

W: 300/500/700/1000 H: 700/700/700/700

WATER FALL



MODEL NO: HA-302

Water Fall

Material: SS-316/304 Opening Width/Height (mm)

W: 150/300/500/700/1000 H: 700/700/700/700

WATER FALL CURTAIN



MODEL NO: HA-304

Rectangular Water Curtain

Material: SS-316/304 Opening Width/Height (mm)

W: 300/500/700/1000 H: 700/700/700



WATER SLIDES











WATER TREATMENT





























Designed by: Web Flow India



WATER SOFTENER



















RO PURIFIER



FEATURES:

- The fiberglass winding design enables the filter to be durable, deforming-proof and corrosion resistant
- A uniques and advanced design ensures fast draining and stabilizes water flow.
- The 6-poisition multi-port valve with a user friendly handle easily provides you a maximum flow at low pressure drop.
- The Sand filter comes with a precise pressure gauge.
- It is easy to install and to maintain.
- The Outlet turbidity is less than 2FTU.
- Working pressure is 2.5 Kg cm²/36 psi.
- UV resistance surface allows the filter to work under direct sunlight.
- Maximum operating temperature is 50°C.

RO PURIFIER



FEATURES:

- The fiberglass winding design enables the filter to be durable, deforming-proof and corrosion resistant
- A uniques and advanced design ensures fast draining and stabilizes water flow.
- The 6-poisition multi-port valve with a user friendly handle easily provides you a maximum flow at low pressure drop.
- The Sand filter comes with a precise pressure gauge.
- It is easy to install and to maintain.
- The Outlet turbidity is less than 2FTU.
- Working pressure is 2.5 Kg cm²/36 psi.
- UV resistance surface allows the filter to work under direct sunlight.
- Maximum operating temperature is 50°C.





FEATURES:

- The fiberglass winding design enables the filter to be durable, deforming-proof and corrosion resistant
- A uniques and advanced design ensures fast draining and stabilizes water flow.
- The 6-poisition multi-port valve with a user friendly handle easily provides you a maximum flow at low pressure drop.
- The Sand filter comes with a precise pressure gauge.
- It is easy to install and to maintain.
- The Outlet turbidity is less than 2FTU.
- Working pressure is 2.5 Kg cm²/36 psi.
- UV resistance surface allows the filter to work under direct sunlight.
- Maximum operating temperature is 50°C.

RO PURIFIER



FEATURES:

- The fiberglass winding design enables the filter to be durable, deforming-proof and corrosion resistant
- A uniques and advanced design ensures fast draining and stabilizes water flow.
- The 6-poisition multi-port valve with a user friendly handle easily provides you a maximum flow at low pressure drop.
- The Sand filter comes with a precise pressure gauge.
- It is easy to install and to maintain.
- The Outlet turbidity is less than 2FTU.
- Working pressure is 2.5 Kg cm²/36 psi.
- UV resistance surface allows the filter to work under direct sunlight.
- Maximum operating temperature is 50°C.






FEATURES:

- The fiberglass winding design enables the filter to be durable, deforming-proof and corrosion resistant
- A uniques and advanced design ensures fast draining and stabilizes water flow.
- The 6-poisition multi-port valve with a user friendly handle easily provides you a maximum flow at low pressure drop.
- The Sand filter comes with a precise pressure gauge.
- It is easy to install and to maintain.
- The Outlet turbidity is less than 2FTU.
- Working pressure is 2.5 Kg cm²/36 psi.
- UV resistance surface allows the filter to work under direct sunlight.
- Maximum operating temperature is 50°C.

RO PURIFIER




FEATURES:

- The fiberglass winding design enables the filter to be durable, deforming-proof and corrosion resistant
- A uniques and advanced design ensures fast draining and stabilizes water flow.
- The 6-poisition multi-port valve with a user friendly handle easily provides you a maximum flow at low pressure drop.
- The Sand filter comes with a precise pressure gauge.
- It is easy to install and to maintain.
- The Outlet turbidity is less than 2FTU.
- Working pressure is 2.5 Kg cm²/36 psi.
- UV resistance surface allows the filter to work under direct sunlight.
- Maximum operating temperature is 50°C.














Water Point Millenium



Office No:-6, First Floor, Ram Raghu Plaza, Khandari Road, Agra,Uttar Pradesh-282002 (India)

+91-9837036023 +0562-4062700

waterpoint2002@gmail.com

www.waterpointindia.com